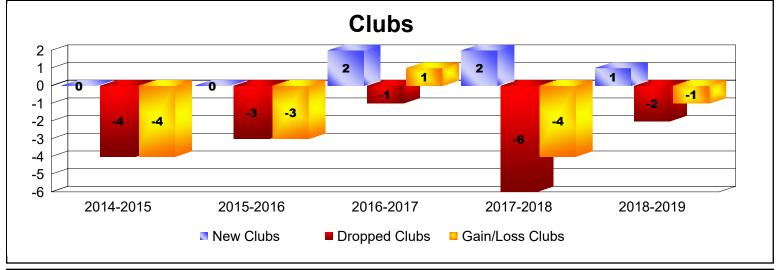
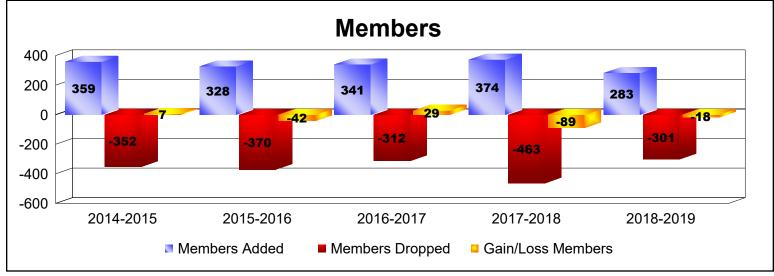
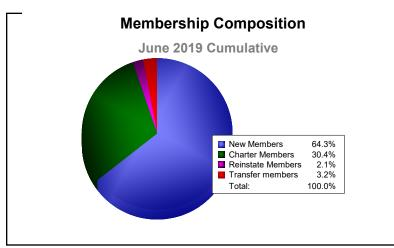
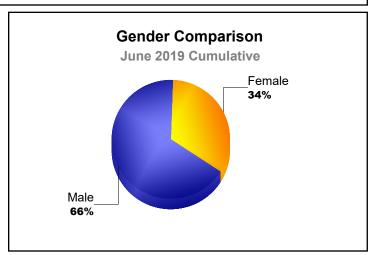
District 2 X1 As of June 2019 Cumulative

Year	New Clubs	Dropped Clubs	Gain/ Loss Clubs	New Members	Charter Members	Reinstate Members	Transfer Members	Total Member Added	Total Members Dropped	Gain/ Loss Members
2014-2015	0	-4	-4	301	5	35	18	359	-352	7
2015-2016	0	-3	-3	295	1	10	22	328	-370	-42
2016-2017	2	-1	1	247	65	21	8	341	-312	29
2017-2018	2	-6	-4	260	61	31	22	374	-463	-89
2018-2019	1	-2	-1	182	86	6	9	283	-301	-18
Average	1	-3	-2	257	44	21	16	337	-360	-23









MBR0065 Page 1 of 1 10/23/2019 1:29:16PM